





HealthCo Healthcare & Wellness REIT

FY23 Results
15 August 2023

Acknowledgement of Country

HealthCo acknowledges the Traditional Custodians of country throughout Australia and celebrates their diverse culture and connections to land, sea and community.

We pay our respect to their Elders past, present and emerging and extend that respect to all Aboriginal and Torres Strait Islander peoples today.



Journey Tracks to Sacred Sites Tony Sorby (2021) © the artist courtesy Kate Owen Gallery





Agenda

- 1 Highlights
- 2 Portfolio overview
- 3 Investments
- 4 Developments
- 5 Financial results
- 6 Guidance and outlook



Sam Morris Senior Portfolio Manager



Christian Soberg Chief Financial Officer



Andrew Dodds
Corporate Finance
and Investor
Relations Manager





FY23 Highlights

The transformational Healthscope acquisition has significantly improved the scale & quality of the portfolio

FINANCIAL	OPERATIONS	GROWTH / INVESTMENT		
6.9 cpu FY23 FF0 per unit +13% vs. FY22 (annualised) In line with guidance	100% CASH RENT COLLECTION FY23 contracted rent	TRANSFORMATIONAL ACQUISITION Healthscope Hospital Portfolio		
7.6 cpu FY23 DPU +1.3% vs. FY22 In line with guidance	99% OCCUPANCY ² In-line with 1H FY23	\$125m ASSET RECYCLING \$95m exchanged with additional \$30m in advanced due diligence		
\$71m FY23 NET REVALUATION GAIN¹ Including \$90m net valuation gain at Knox	70% CPI LINKED INCOME EXPOSURE ³ 4.2% WARR	~\$1bn+ ACCRETIVE DEVELOPMENT PIPELINE ⁴ Increased funding support through establishment of the Unlisted Healthcare Fund (UHF)		



Update on key strategic initiatives

Successfully executing on key commitments following the Healthscope portfolio acquisition

Progress to date

Key objective

1

Recognising embedded value in Healthscope portfolio



\$90m

Net revaluation gain realised at Healthscope Knox¹

Acquired for \$350m in May-232



Future upside

Expected upon completion of Knox development & Tranche 3 settlement in Sep-23



Unlock embedded value from acquisition portfolio and development pipeline

2

Unlisted Healthcare Fund capital raising



3rd party capital

3 global institutional investors are IC approved and are undertaking confirmatory due diligence



Financial close

HMC Capital's institutional fund raising for UHF is on-track to reach first close in Sep-23



Create additional funding flexibility for HCW to invest in value accretive development pipeline

3

\$200m asset recycling program



\$125m

Assets exchanged or in advanced due diligence

~4% discount to book value achieved3



\$75m

Target asset sales remaining in FY24



Maintain balance sheet gearing within 30-40% target range





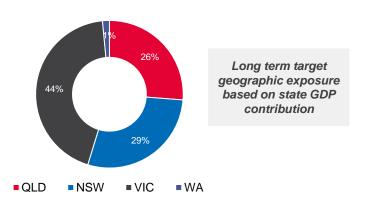
Portfolio update

HealthCo has continued to grow its high quality and diversified healthcare portfolio to \$1.6bn

Portfolio statistics¹

	Dec-22 ¹	Jun-23 ¹	Movement
Number of properties	39	36	-3
Portfolio valuation	\$894m	\$1,634m	+\$740m ⁸
WACR ²	5.00%	5.03%	+3bps
WARR ³	4.0%	4.2%	+0.2%
WALE ⁴	10 years	12 years	+2 years
Occupancy ⁵	99%	99%	-
Rent collection ⁶	100%	100%	-

Geographic split (by value)1



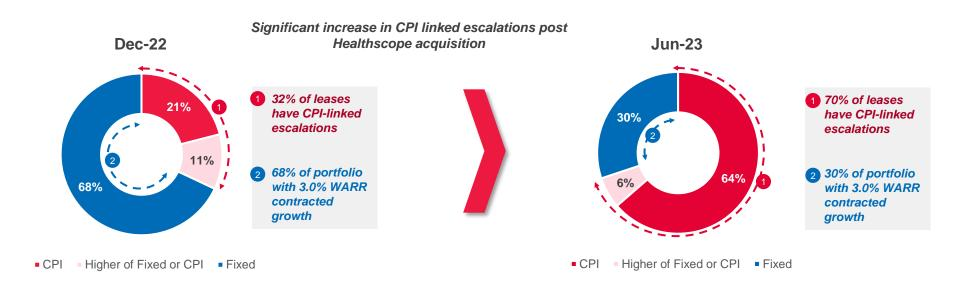
Portfolio subsectors – income split and key tenants^{1,7} **Mealthscope** [†]mater **Private** 53% Hospitals blueIRIS **Primary & Specialty** 17% Care 7° go2 TerryWhite Chemmart aurrum kids 13% Childcare Guardian G8 Education[®] SANCTUARY early learning adventu Queensland Griffith Gov't. Life Sciences & 7% Research **Y**Aegros saluda UniSC AURRUM **Aged Care** 4% AGED CARE




Key portfolio statistics

Long term leases to high quality operators with 70% CPI linked income and a WARR of 4.2%

Rent composition (Dec-22 vs. Jun-23)1,2









Sustainability at HealthCo

HealthCo is serving Australian communities by facilitating access to essential health and wellbeing services that deliver a positive social impact

FY23 ESG¹ Achievements



- On track with Net Zero Energy Roadmap:
 - Achieved 15% group wide reduction in scope 1 and 2 carbon emissions²
 - Continuing the roll out of the smart Energy Management Systems (EMS), where we have operational control
 - Solar PV installed across 6 sites with The George, Camden the most recent instalment
 - 5.6 Star NABERS Energy and 5.3 Star NABERS Water rating achieved on eligible sites



- Ensuring responsible investment practices and advancing positive social impact through considered selection of assets, operators and services delivered
- HealthCo has targeted our social needs program to support youth under 18 years of age, which is being supported by the National Partnership between HMC Capital and Eat Up



- 50% Gender diversity target achieved for the HealthCo Board, ahead of FY25 target
- Clear and transparent governance processes established for HealthCo
- ESG KPIs established for leadership team
- Responsible investment Due Diligence standards adopted for all acquisitions

Our Sustainability Report details six sustainability commitments towards

"Creating Healthy Communities"





3. Investments





Transformational acquisition of \$1.2bn Healthscope portfolio

Largest healthcare property acquisition since 2019 at attractive pricing

High quality portfolio of critical healthcare infrastructure

\$1.2bn Transaction

HCW Direct: \$256m Unlisted Fund: \$944m 11 Hospitals
100% Occupancy

Inflation Protection
CPI-linked escalations¹

16yr WALE 8x10 year options Absolute Net Lease²
Zero landlord costs

5.8% acquisition yield³ >9% unlevered IRR⁴

Transaction overview

Strategic

rationale

- In Mar-23, HCW and a newly established Unlisted Healthcare Fund (UHF) announced the acquisition of 11 private hospitals (100% interest) for \$1.2bn⁵
 - HCW settled on the acquisition of 7 of these hospitals for \$730m in May-23
- As at 30 June 2023, HealthCo had a direct 100% interest in 4 hospitals and a 100% interest in UHF
 - HCW is expected to have a ~50% interest in UHF following the settlement of the remaining 4 hospitals (\$470m) in Sep-23 via third party capital

₩

Transformative acquisition of rare scale and quality

- High quality established hospitals in desirable metro locations
- ✓ Leading national operator
- ✓ Long term secure income with 16yr WALE (+80yrs options)
- Inflation protected absolute net leases



Healthscope partnership

- Improved lease structure to embed inflation protection
- ✓ Rent set at sustainable level
- Agreed major capex program at accretive returns:
 6% or 300bps + 10-Year ACGB



Compelling financial returns

- √ 7% accretive to pro forma forecast 4Q FY23 FFOpu
- √ 5.8%³ implied acquisition NOI vield
- √ >9% unlevered IRR⁴



Australia's largest diversified healthcare REIT

- ✓ Pro-forma HCW portfolio value of \$1.6bn
- More than doubled HCW's exposure to CPI-linked escalations to 70%
- Expected to be eligible for ASX300 index inclusion
- Enhanced fee structure



Acquisitions in FY23

\$908m of accretive healthcare acquisitions including \$730m Healthscope private hospitals

		Purchase price (\$m)	Settlement date	WALE (years) ³	Description
	GenesisCare Urraween (QLD)	8.8	Aug-22	7.0	Radiation oncology clinic co-located with UnitingCare's St Stephen's Hospital
	Metro Childcare portfolio (VIC)	26.2	Sep/Oct-22	18.1	Three high quality, newly developed childcare centres
	Vitality Village (QLD)	29.0	Nov-22	4.4	Health hub in the heart of the Sunshine Coast Health & Medical Precinct
HCW	The George Private Hospital (NSW) ¹	32.7	Dec-22	15.0	HMC Capital's share of Camden Stage 1
Direct	Macquarie Park (NSW)	80.75	Mar-23	3.6	Modern life sciences and medical research hub in metro Sydney
share)	Northpark Private Hospital (VIC)	101.0	May-23	15.1	144 bed private hospital operated by Healthscope
	The Victorian Rehab Centre (VIC)	63.0	May-23	16.1	143 bed private rehabilitation facility operated by Healthscope
	Pine Rivers Private Hospital (QLD)	51.0	May-23	17.1	70 bed dedicated private mental health facility operated by Healthscope
	The Geelong Clinic (VIC)	41.0	May-23	16.1	73 bed dedicated private mental health facility operated by Healthscope
	 	050.0	M 00	40.4	
UHF	i Knox Private Hospital (VIC) ²	350.0	May-23	16.1	295 bed private hospital operated by Healthscope
(50% HCW share) ²	Campbelltown Private Hospital (NSW) ²	94.0	May-23	17.1	82 bed private hospital operated by Healthscope
Silale)	Ringwood Private Hospital (VIC) ²	30.0	May-23	16.1	75 bed private hospital operated by Healthscope
	Total	908		13.6	











Executing on asset recycling program

Successfully executing asset sales

Property Subsector		State	Settlement	Sale proceeds
Settled FY23				
Cairns	Primary Medical	QLD	✓ Jun-23	\$46m
Chadstone	Childcare	VIC	✓ Jun-23	Ф40 П1
Assets settling in FY24 ¹				
Armadale	Childcare	VIC	Jul-23 (complete)	
Croydon	Childcare	VIC	✓ Aug-23 (complete)	
Yallambie	Childcare	VIC	Aug-23 (complete)	\$49m
Avondale Heights	Childcare	VIC	✓ Aug-23 (complete)	
Tarneit	Childcare	VIC	Aug-23 (pending)	
In advanced due diligence	~\$30m			
Additional targeted asset sales	\$75m			
Total asset disposal target				\$200m

\$125m

\$95m sold or contracted for sale at 4% discount to book value

Additional \$30m currently in advanced due diligence



4. Developments



Significant embedded growth

\$1bn+ accretive development pipeline¹ underpins long term growth outlook and builds on strong track record of brownfield and greenfield projects

Completed projects

Projects underway

Future projects

\$250m+

4 PROJECTS COMPLETED²

\$250m+

WORK IN PROGRESS ACROSS
4 MAJOR PROJECTS & OTHER UPGRADES¹

\$750m+

COMMITTED & UNCOMITTED PIPELINE^{1,3}

The George (NSW)






Stage 2 – Upgrade and expansion of intensive care and coronary care units





+ Healthscope portfolio additional CSSD⁴ & critical infrastructure works





Northpark (VIC)

Proxima (QLD)

Upgrade and expansion of mental health services

Health and Knowledge precinct

Greenfield health hub in the Gold Coast







+ Future Healthscope brownfield opportunities under review

Mealthscope ACURIO



SHealthscope



SHealthscope

Confidential

HCW remains well positioned to deliver enhanced NOI, FFO and DPU growth via accretive developments



The George Private Hospital (Camden Stage 1)

Successful delivery of a new greenfield private hospital in Australia's fastest growing LGA

- Modern mixed-use 78¹ bed facility providing paediatric, maternity and day surgery services leased to Acurio in Camden, Sydney NSW
 - 5 operating theatres, 2 endoscopy suites, 4 state-of-the-art birthing suites
- Operations commenced in June 2023

\$106mValuation

\$11mDevelopment profit

4.38% Cap rate

100% Leased **15yr NNN² lease** 3 x 15 year options

CPIAnnual rent review















Completion of brownfield projects at Knox & Nepean

Reinvesting in high quality critical healthcare infrastructure at attractive returns

Knox Private Hospital (VIC)1 - stage 1



- ✓ New three storey North tower and wards
 - Additional 60 patient beds, with private accommodation across two wards, increasing the total number of beds to over 300
- ✓ New renal dialysis service
 - Dedicated 16 chair renal dialysis unit to service the growing needs of the community in Melbourne's East and Southeast.
- ✓ New specialist consulting suites
 - 9 new on-site premium consulting suites

Nepean Private Hospital (NSW)²



- ✓ New three storey hospital expansion
 - Additional four operating theatres with expanded recovery areas including a purpose-built pre-administration area and sterilising department
- ✓ Upgraded and repurposed endoscopy suite
- New specialist consulting suites
 - 17 new on-site premium consulting suites



5. Financial results



Earnings summary

FY23 FFO of 6.9cpu and FY23 DPU of 7.6c in line with guidance

\$m	FY22	FY23
Property NOI	24.2	41.4
Responsible entity fees	(3.5)	(5.7)
Other corporate expenses	(1.9)	(2.2)
EBITDA	18.8	33.5
Net interest expense ¹	(2.4)	(8.0)
FFO	16.4	25.5
Reconciliation to Statutory Profit:		
Net unrealised fair value movements ²	35.1	18.0
Straight lining and amortisation of lease incentives	1.9	(0.5)
Acquisition and transaction costs	(1.3)	(15.0)
Amortisation of borrowing costs	(0.9)	(3.4)
Rent guarantee income	(1.0)	(2.5)
Proxima coupon	(0.6)	(1.3)
Other	-	0.4
Statutory Profit	49.6	21.2
Units on issue (m) (weighted average)	325.2	371.6
FFO per unit (cents)	5.1	6.9
Distribution per unit (cents)	7.5	7.6

Basis of preparation

- FY23 financial results include the financial performance of the Unlisted Healthcare Fund, in which HealthCo had a 100% interest as at Jun-23, on a fully consolidated basis
- Following the settlement of Tranche 3, HealthCo's ~50% equity interest in UHF is expected to be equity accounted

Funds from Operations

- FY23 FFO of 6.9 cpu in line with guidance
 - +13% growth on an annualised basis
 - Underpinned by strong operating performance –
 100% rent collection and 99% occupancy

Distribution

FY23 distribution of 7.6 cpu in line with guidance



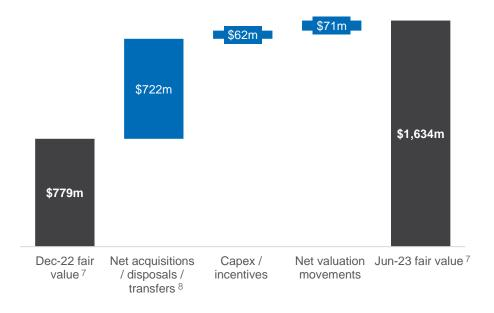
Balance sheet

Portfolio scale transformed by the Healthscope hospital portfolio acquisition

\$m	Dec-22	Jun-23
Cash and cash equivalents	4.3	7.6
Trade and other receivables	3.5	6.1
Other assets	9.3	10.2
Assets held for sale ¹	-	41.4
Total current assets	17.1	65.3
Investment Properties ²	770.6	1,625.7
Investment in JV ³	11.6	11.9
Derivative Financial Instruments ⁴	0.0	21.6
Total non-current assets	782.2	1,659.2
Total assets	799.4	1,724.5
Trade and other payables	14.9	51.2
Distribution payable	6.1	11.3
Total current liabilities	21.0	62.5
Borrowings ⁵	125.8	700.6
Lease liabilities	2.8	3.1
Total liabilities	149.6	766.2
Net assets	649.7	958.3
Contributed equity	629.1	939.9
Retained profits	14.6	11.3
Non-controlling interest	6.1	7.1
Total equity	649.7	958.3
Units on issue (m)	325.6	562.8
NTA per unit (\$) ⁶	2.00	1.70

Investment properties

- Investment properties of \$1.6bn as at Jun-23, adjusted for assets held for sale
 - Movement driven by the acquisition of 7 private hospitals leased to Healthscope for \$730m, inclusive of a 100% interest in Tranche 2 of the Healthscope hospital portfolio
- Portfolio net valuation increase of \$71m (+4.7%) versus H1 FY23,
 driven by a \$90m net gain at Knox Private Hospital





Capital management

81% hedged with balance sheet gearing within the 30-40% target range

Debt facilities summary (\$m)			
	Dec-22	Jur	1-23
		UHF	HCW
Liquidity			
Senior facilities undrawn	272.1	320.1	68.2
Cash at bank	4.3	1.5	6.0
Total liquidity ¹	276.4	321.6	74.3
Debt summary			
Maturity	Aug-24	Apr-27	May-26
Limit	400.0	550.0	550.0
Drawn	127.9	229.9	481.8

Key debt metrics		
	Dec-22	Jun-23
HCW balance sheet gearing ²	16%	PF 29% ³
Look-through gearing ²	n/a	41% PF 39% ³
Interest coverage ratio (ICR covenant: 1.75x)	6.1x	2.4x
% of debt hedged ⁵	27%	81%
Hedged debt tenor (years) ⁵	2.0	2.6
Weighted avg. debt cost (% p.a.) ^{4,5}	5.2%	4.9%

Debt refinancing

- In May 2023, HealthCo completed an upsize and an extension of its \$400m senior secured debt facility to a \$550m three-year senior secured debt facility on improved terms
- As part of the Healthscope portfolio acquisition, the UHF entered into a separate four-year \$550m senior secured debt facility, secured against the assets of the UHF only
- There are additionally uncommitted accordion debt facilities of \$150m each associated with the HCW and UHF facilities

Gearing

- HCW balance sheet gearing of 29% and look-through gearing of 39%
 - Proforma for the settlement of Tranche 3 of the Healthscope portfolio, completion of the \$125m asset recycling programme and subsequent deconsolidation of the UHF

Hedging

 81% hedged on a consolidated basis after HealthCo and the UHF entered into \$575m of interest rate swaps in FY23



6. Guidance and outlook



FY24 guidance

Strong outlook with FY24 FFO of 8.0c, representing 16% annual growth

FY24 Guidance

8.0 cents

FFO/unit¹ +16% growth vs. FY23

8.0 cents

DPU +5% growth vs. FY23

- Attractive demographic fundamentals underpin long-term demand for healthcare services
- Ownership of real estate in target sectors remains highly fragmented with a large proportion of assets sitting on tenant and government balance sheets
- Value accretive development pipeline will continue to transform portfolio scale & quality
- Interest rate risk mitigated in FY24 with 81% of Jun-23 drawn debt hedged



Healthcare real estate is a resilient asset class

Favourable long-term structural demand drivers have driven outperformance



Low correlation to broader economic cycle

Non-discretionary nature of healthcare expenditure limits exposure to economic downturns



Supported by demographic megatrends

The number of people aged over 65 is expected to double and over 85 expected to triple over the next 40 years¹



Supported by increased health and Government spending

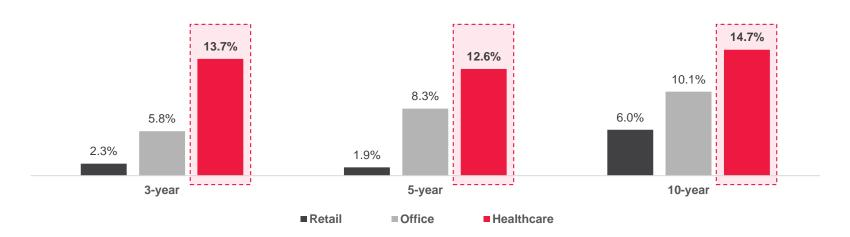
The over 65 cohort's expenditure on healthcare is 3-5x more compared to the under 65 cohort²



Record Private Health Insurance hospital coverage

Broad based growth, with 11.8m insured persons (Australian record), underwrites private hospital utilisation and growth³

Australian total returns by real estate sub-sector⁴



Healthcare real estate has materially outperformed traditional real estate sub-sectors over a 3, 5 and 10-year horizon





HCW's journey since IPO

Major transformation in scale, portfolio diversification, inflation protection and growth upside

		IPO (Sep-21)	FY23	 Change
FFO/unit	✓	5.2cpu ¹	8.0cpu ²	+54%
Portfolio value	✓	\$0.6bn	\$1.6bn ³	+\$1.0bn
Index inclusion	✓	N/A	FTSE EPRA NAREIT Potential ASX300 index inclusion at Sep-23 rebalance	Increased domestic and global investor base
Development pipeline (100% share)	✓	~\$0.5bn ⁴	~\$1.0bn ⁵	+100%
CPI linked leases	✓	30%	70%	More than doubled exposure to CPI linked leases
Interest rate hedging	✓	Net cash	81%	+81%



Strategic investment in Unlisted Healthcare Fund

Complementary partner to assist HCW in accessing and funding a larger pool of investment and development opportunities

Overview



On 30-Mar-23, HMC Capital announced the establishment of a new Unlisted Healthcare Fund (UHF)



UHF will have a 100% interest in 7 private hospitals leased to Healthscope, valued at \$1,062m1



HCW is expected to have a ~50% interest in UHF following settlement of the remaining 4 hospitals



HMC Capital's institutional fund raising is on-track to reach first close in Sep-232

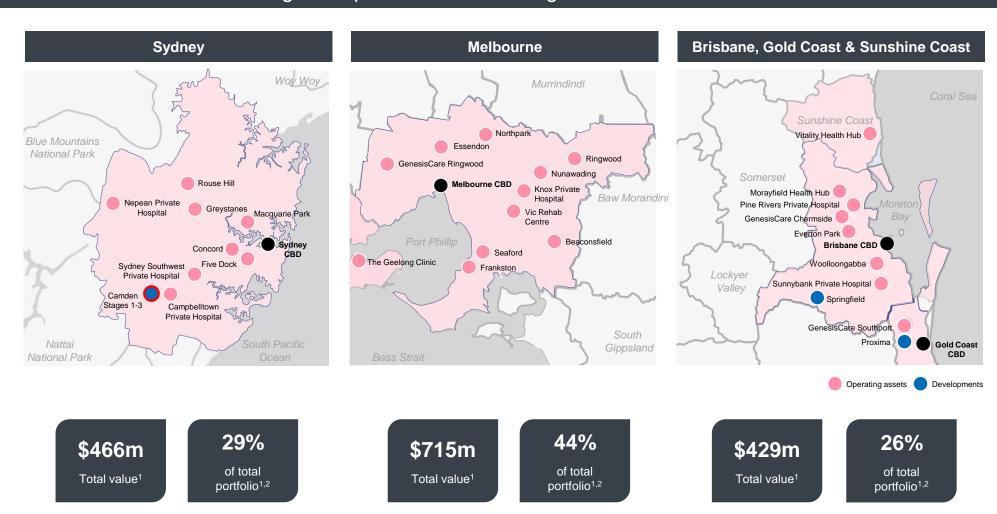
	Investment mandate)
	Health Co. ❖	Unlisted Fund
Subsectors		
Private Hospitals	✓	✓
Life Sciences	✓	✓
Primary Medical	✓	×
Childcare	✓	×
Aged Care	✓	×
Other features		
Capital source	Listed	Unlisted
Investment objective	Stable, growing distributions	Total returns
Investment strategy	Invest in diversified healthcare real estate to deliver secure and growing distributions	'Develop-to-core' strategy focusing on large-scale healthcare opportunities including developments
Right of first offer (ROFO)	ROFO over hospital and life sciences opportunities up to \$100m and any Unlisted Fund assets sales	ROFO over hospital and life sciences opportunities >\$100m
Target gearing	30-40%	40-50%

Significant addressable market opportunity for long term investment into critical social infrastructure assets



Investments in Australia's growth corridors

A key part of HealthCo's strategy is to pursue accretive acquisitions and developments in Australia's leading metropolitan markets and growth corridors



HCW expects high-quality, well-located metro assets to continue to outperform



Development pipeline

\$1bn+ upsized development pipeline¹ following the acquisition of the Healthscope portfolio

Project	Completion	Total investment (100% share)	Ownership / HCW % share	Target returns (% p.a.)	
Completed developments					
Knox (VIC) – Stage 1 (VIC) & Nepean (NSW) Brownfield expansion of each hospital	Q1 FY24	~\$91m (\$7m remaining – HCW share ~\$3.5m) ⁴	UHF ⁷ 50%	Greater of 6% or 10yr Aus govt bond yield + 300bps	
Committed developments					
Knox (VIC) – Stage 2 Brownfield expansion of hospital	Q4 FY24	~\$20m (\$20m remaining – HCW share ~\$10m)⁴	UHF ⁷ 50%	Greater of 6% or 10yr Aus govt bond yield + 300bps	
Northpark Private Hospital (VIC) Expanded mental health inpatient bed facilities	Q4 FY24	~\$10m (\$10m remaining) ⁴	HCW 100%	Greater of 6% or 10yr Aus govt bond yield + 300bps	
Mount (WA) Refurbishment and regulatory upgrade including CSSD ²	1H FY25	~\$44m (~\$43m remaining − HCW share ~\$22m)⁴	UHF ⁷ 50%	Greater of 6% or 10yr Aus govt bond yield + 300bps	
Healthscope Portfolio additional projects CSSD ² + Critical Infrastructure works	Various over next 24 months	~\$31m (~\$25m remaining - HCW share ~\$13m)⁴	Various	Greater of 6% or 10yr Aus govt bond yield + 300bps	
Springfield (QLD) Diversified health hub anchored by Mater	Mater lease commenced in Q4 FY23	\$36m (~\$2m remaining) ⁴	HCW 100%	>6% yield on cost	
Proxima Southport (QLD) Health hub development in the Gold Coast Health and Knowledge Precinct ³	Q3 FY24	~\$70m (\$40m remaining) ⁴	HCW 100%	5.65% yield on cost	
Precinct development pipeline (uncommitted)					
Future Healthscope Brownfield opportunities Various projects currently under varying stages of review	Various	Estimate \$114m ⁴	Various	Greater of 6% or 10yr Aus govt bond yield + 300bps	
Camden – Stages 2 & 3 (NSW) ⁸ Significant private hospital & Health research facility	Targeted activation in CY24	Stage 2 Estimate \$250m ^{5,6} Stage 3 Estimate \$90m ^{5,6}		6-7% yield on cost	
Rouse Hill (NSW) Expansion to include hospital development	Targeted activation in CY26	Planning in progress		6-7% yield on cost	

= Healthscope committed brownfield capex pipeline: \$255m as complete valuation¹, \$196m total cost (\$107m remaining cost to complete)



Portfolio summary metrics

Current total owned portfolio value of \$1,634m¹

#	Asset	State	Classification	Fair Value (\$m)	Cap Rate (%)	Site Area (sqm)	WALE (by income) ²	Occupancy ³
	Aged Care							
1	Erina	NSW	Operating	41.0	5.88%	33,280	7.2	100%
	Childcare							
2	Avondale Heights	VIC	Operating	7.9	5.00%	1,414	19.2	100%
3	Beaconsfield	VIC	Operating	8.7	4.75%	2,448	13.0	100%
4	Concord	NSW	Operating	14.8	4.50%	1,657	10.9	100%
5	Essendon	VIC	Operating	9.2	5.00%	1,911	7.8	100%
6	Everton Park	QLD	Operating	20.0	5.00%	2,629	11.7	100%
7	Five Dock	NSW	Operating	12.1	5.00%	1,391	2.3	100%
8	Frankston	VIC	Operating	9.1	5.00%	2,567	14.2	100%
9	Greystanes	NSW	Operating	11.4	4.50%	1,503	7.9	100%
10	Maylands	WA	Operating	8.6	5.00%	1,978	18.9	100%
11	Nunawading	VIC	Operating	15.0	4.50%	2,139	13.1	100%
12	Seaford	VIC	Operating	7.5	5.00%	1,251	18.8	100%
13	Woolloongabba	QLD	Operating	15.5	4.75%	1,237	9.8	100%
	Primary and Specialty Care							
14	Ballarat	VIC	Operating	40.0	5.75%	39,390	6.6	100%
15	GenesisCare - Chermside	QLD	Operating	11.1	5.13%	1,080	13.1	100%
16	GenesisCare - Nambour	QLD	Operating	14.4	5.25%	3,456	3.1	100%
17	GenesisCare - Ringwood	VIC	Operating	7.4	5.25%	835	8.4	100%
18	GenesisCare - Shepparton	VIC	Operating	7.9	5.25%	1,370	8.1	100%
19	GenesisCare - Southport	QLD	Operating	12.7	5.13%	1,236	13.1	100%
20	GenesisCare - Wembley	WA	Operating	16.0	5.13%	2,459	13.2	100%
21	GenesisCare – Urraween ⁴	QLD	Operating	6.7	5.25%	860	6.1	100%
22	Macquarie Park ⁵	QLD	Operating	80.8	5.50%	9,731	3.8	100%
23	Morayfield Health Hub	QLD	Operating	114.0	4.75%	58,164	5.7	100%
24	Rouse Hill	NSW	Operating	72.5	5.00%	36,100	5.2	100%
25	Springfield	QLD	Development	34.6	5.25%	31,030	9.6	99%
26	Vitality Village	QLD	Operating	29.3	6.25%	4,636	4.3	100%
	Hospitals							
27	Camden	NSW	Operating	106.0	4.38%	49,534	14.5	100%
28	The Geelong Clinic ⁵	VIC	Operating	41.0	5.50%	14,935	15.8	100%
29	Northpark Private Hospital ⁵	NSW	Operating	101.0	5.13%	19,630	14.8	100%
30	Pine Rivers Private Hospital ⁵	QLD	Operating	51.0	5.50%	9,346	16.8	100%
31	The Victorian Rehabilitation Centre ⁵	VIC	Operating	63.0	5.25%	39,408	15.8	100%
32	Campbelltown Private Hospital ^{5,6}	NSW	Operating	95.5	5.25%	3,824	16.8	100%
33	Knox Private Hospital ^{5,6}	VIC	Operating	468.4	4.75%	41,887	15.8	100%
34	Ringwood Private Hospital ^{5,6}	VIC	Operating	30.0	5.25%	6,913	15.8	100%
	Gov't, Life Sciences & Research							
35	Proxima	QLD	Development	38.7	5.50%	3,040	n.a.	n.a.
	Total owned properties (Jun-23)			1,622.7	5.03%	434,269	12.0	100%
	Equity Accounted Investments ⁷							
36	Camden Trust 2 & 3	NSW	Development	11.9	n.m.	n.m.	n.m.	n.m.
	Total HCW Portfolio (incl. investments i	in JV)		1,634	5.03%	434,269	12.0	100%

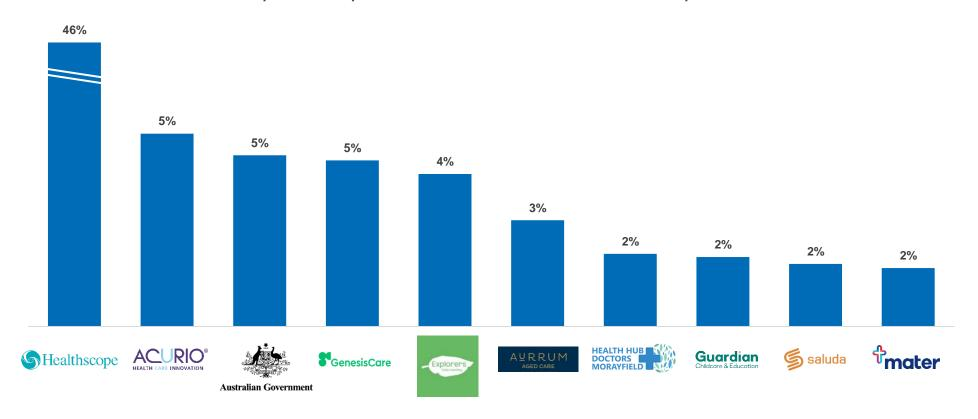


Top 10 tenants

Significant exposure to high quality national and government tenants

Top 10 tenants^{1, 2}







GenesisCare update

Tenant is compliant with all lease obligations, including 100% of rent paid on time

Overview

- GenesisCare filed for voluntary re-organisation under Chapter 11 in the US on 1-Jun-23 to allow for a global restructure
- GenesisCare announced the Australian business will continue to operate normally and patient care will not be affected
- The Australian GenesisCare operations are the key driver of financial performance in the business – with GenesisCare Australia reporting yearon-year growth in treatment volumes, treating nearly 4 in 10 radiation therapy patients nationwide.
- HCW has received unsolicited expressions of interest from multiple leading industry operators and is confident in its ability to re-lease the properties at passing rents, should circumstances change

✓ GenesisCare Australia is a viable tenant for HealthCo and represents ~5% of HCW income

- ✓ Conservative 2H FY23 internal valuation approach across GenesisCare portfolio resulting in a \$11.9m valuation decline
 - 50 75bps cap rate widening across assets





- ✓ High quality real estate
 - Sites benefit from existing referral pathways and proximity to complementary health services and hospital infrastructure
 - Custom high intensity fit outs, including certified radiation proof concrete bunkers, required by legislation to support treatment and costly to relocate

Source: Company disclosures.



Contacts

Investors and Analysts

Media



Andrew Dodds
HMC Capital
Corporate Finance & IR Manager

+61 423 810 851 andrew.dodds@hmccapital.com.au



Christian Soberg HealthCo Chief Financial Officer

+61 450 417 712 christian.soberg@hmccapital.com.au



John Frey Corporate communications HMC Capital

+61 411 361 361 john@brightoncomms.com.au

Authorised for release by the Board of HCW Funds Management Limited Level 7, 1 Macquarie Place, Sydney NSW 2000



Disclaimer

This presentation (**Presentation**) has been prepared by HCW Funds Management Limited (ABN 58 104 438 100, AFSL 239882) (**Responsible Entity**) as responsible entity of HealthCo HealthCare & Wellness REIT (652 057 639).

Summary information

This Presentation contains summary information about the current activities of HealthCo Healthcare & Wellness REIT and its subsidiaries as at the date of this Presentation. The information in this Presentation is of a general nature and does not purport to be complete. This Presentation does not purport to contain all the information that an investor should consider when making an investment decision nor does it contain all the information which would be required in a product disclosure statement or prospectus prepared in accordance with the requirements of the *Corporations Act 2001* (Cth). This Presentation is subject to change without notice and the Responsible Entity and HealthCo Healthcare & Wellness REIT may in their absolute discretion, but without being under any obligation to do so, update or supplement the information in this Presentation. Certain market and industry data used in connection with this Presentation may have been obtained from research, surveys or studies conducted by third parties, including industry or general publications. None of the Responsible Entity, HealthCo Healthcare & Wellness REIT or their respective representatives have independently verified any such market or industry data provided by third parties or industry or general publications. The information in this presentation should be read in conjunction with HealthCo Healthcare & Wellness REIT's other periodic and continuous disclosure announcements lodged with the Australian Securities Exchange, which are available at www.asx.com.au. To the maximum extent permitted by law, the Responsible Entity, HealthCo Healthcare & Wellness REIT and their respective subsidiaries, affiliates, related bodies, directors, corporates, officers, employees, partners, agents and advisers make no representation or warranty (express or implied) as to the currency, accuracy, reliability, reasonableness or completeness of the information in this Presentation and disclaim all responsibility and liability for the information (including without limitati

Past Performance

Past performance information given in this Presentation is given for illustrative purposes only and should not be relied upon as (and is not) an indication of future performance or reasonableness of any forward looking statements, forecast financial information or other forecast. Actual results could differ materially from those referred to in the Presentation.

Forward Looking Statements

This Presentation contains certain "forward looking statements". Forward looking statements can generally be identified by the use of forward looking words such as, "expect", "anticipate", "likely", "intend", "should", "could", "may", "predict", "plan", "propose", "will", "believe", "forecast", "estimate", "target" "outlook", "guidance", "continue", "potential" and other similar expressions and include, but are not limited to, indications of, or guidance or outlook on, future earnings or financial position or performance of HealthCo Healthcare & Wellness REIT. The forward looking statements contained in this Presentation are not guarantees or predictions of future performance and involve known and unknown risks and uncertainties and other factors, many of which are beyond the control of the Responsible Entity or HealthCo Healthcare & Wellness REIT, and may involve significant elements of subjective judgement and assumptions as to future events which may or may not be correct. Neither the Responsible Entity, HealthCo Healthcare & Wellness REIT, nor any other person, gives any representation, assurance or guarantee that the occurrence of the events expressed or implied in any forward-looking statements in this presentation will actually occur. There can be no assurance that actual outcomes will not differ materially from these forward looking statements. A number of important factors could cause actual results or performance to differ materially from the forward looking statements. The forward looking statements are based on information available to the Responsible Entity and HealthCo Healthcare & Wellness REIT as at the date of this Presentation. To the maximum extent permitted by law, the Responsible Entity and its directors, officers, partners, employees, advisers, agents and intermediaries disclaim any obligation or undertaking to release any updates or revisions to the information to reflect any change in expectations or assumptions.

Except as required by law or regulation (including the ASX Listing Rules), the Responsible Entity undertakes no obligation to provide any additional or updated information whether as a result of new information, future events or results or otherwise. Indications of, and guidance or outlook on, future earnings or financial position or performance are also forward looking statements.